



- DC-DC POWER CONVERTER NE325 Provided by OMORDELETTRONICA
- SWITCHING BATTERY CHARGERS SERIE BC122
- AM500 CURRENT MEASUREMENT SHUNT
- PT750 / NE363 PANEL TEST
- CAR BATTERY AUTOMATIC RECHARGING DEVICE CSB3-LT
- PRS350 SOLAR CHARGE REGULATORS
- PRM350 MPPT SOLAR CHARGE REGULATOR
- PRM400 MPPT SOLAR CHARGE REGULATOR
- AUTOMATIC SWITCH FOR SERVICE BATTERIES BDS200

Member of CALKO VEHICLE TECHNOLOGY ELECTRONICS

www.cbe.it www.nordelettronica.it



POWER UP YOUR DEVICES WITH VARTA LITHIUM BATTERIES







BATTERY	VARTA LL100LT	VARTA LL150	VARTA LL150LT	VARTA LL200			
Code	21.0003.100	21.0004.000	21.0004.100	21.0005.000			
Size	278x175x190mm (H6)	353x175x190mm (H8)	353x175x190mm (H6)	345x350x188			
LTechnologie	LiFePO4	LiFePO4	LiFePO4	LiFePO4			
Application	Deep-Cycle	Deep-Cycle	Deep-Cycle	Deep-Cycle			
Rated Capacity	100Ah / 1280Wh	150Ah / 1920Wh	150Ah / 1920Wh	200Ah / 2560Wh			
Nominal voltage	12.8V	12.8V	12.8V	12.8V			
Energy	1280Wh	1920Wh	1920Wh	2560Wh			
Voltage range	9.2 - 14.8V	9.2 - 14.8V	9.2 - 14.8V	9.2 - 14.8V			
Charge voltage	14.2 ~ 14.6V	14.2 ~ 14.6V	14.2 ~ 14.6V	14.2 ~ 14.6V			
Max. charge current (1C)	100A	150A	150A	200A			
Continuous Discharge Current Max	100A	150A	150A	200A			
Peak Discharge (10S)	200A	300A	300A	350A			
Peak Discharge (1S)	300A	450A	450A				
Charge temperature range	-20°C to 45°C	O°C to 45°C	-20°C to 45°C	O°C to 45°C			
Heating	-20°C Smart Heating	NO	-20°C Smart Heating	NO			
Discharge temperature range	-20°C to 60°C	-20°C to 60°C	-20°C to 60°C	-20°C to 60°C			
Enclosure Protection (IP)	IP67	IP67	IP67	IP67			
Weight	~12kg	~17kg	~17kg	~27kg			
Terminal	DIN + M8	DIN + M8	DIN + M8	M8			
Bluetooth + App	yes	yes	yes	yes			
Cl Bus	yes	yes	yes	NO			
CAN bus	RS485 & J1939	RS485 & J1939	RS485 & J1939	RS485 & J1939			
Sleep Mode	yes	yes	yes	yes			
Parallel/Serial connection	yes	yes	yes	yes			
ETN	850 100 001	850 150 000	850 150 001	850 200 000			
EAN Code	4016987166932	4016987166949	4016987166956	4016987166963			

a.it



LITHIUM LINE

DC-DC POWER CONVERTER NE325

The DC/DC converter NE325 is suitable for recharging the service battery with the alternator. The alternators of Euro 6

engines often provide a charge voltage that is too low and therefore a DC/ DC converter is required to charge the service battery with the vehicle is running.

1005		
MODEL	NE325-25A	NE325-40A
CODE	4215.325.01	4215.325.02
TECHNICAL DATA		
NOMINAL INPUT VOLTAGE	11Vdc - 15Vdc	11Vdc - 15Vdc
MAXIMUM CURRENT INPUT	37A @11V	48A @11V
PROTECTION FUSE	30A on the negative pole	30A on the negative pole
OUTPUT TECHNICAL DATA		
MAX CURRENT	25A continuous	40A continuous
SHORT-CIRCUIT PROTECTION	YES	YES
OVER-LOAD PROTECTION	YES	YES
OVER VOLTAGE PROTECTION	YES	YES
OVER TEMPERATURE PROTECTION	YES	YES
OVER TEMPERATURE BATTERY PROTECTION	YES (optional with NTC sensor)	YES (optional with NTC sensor)
BATTERY TYPE SELECTOR	Dip-switch 4 position	Dip-switch 4 position
CHARGING LINE	IUoU - AGM / IUoU - GEL / IUoU -Pb / IUoU -LiFePO4	IUoU - AGM / IUoU - GEL / IUoU -Pb / IUoU -LiFePO4
INPUT D+ SIGNAL	12V	12V
GENERAL TECHNICAL DATA		
EFFICIENCY	90 %	90 %
ROOM TEMPERATURE	0 ÷ 50° C	0 ÷ 50° C
VENTILATION	NO	YES
PROTECTION DEGREE	IP 20	IP 20
MAINS CONNECTION	"M5" screw	"M5" screw
BATTERY CONNECTION	"M5" screw	"M5" screw
DIMENSIONS (mm)	167x170x73mm	167x170x73mm
WEIGHT	1,3 kg	1,3 Kg
COLOUR	Black	Black



MODEL

WEIGHT

BC122

<0,8kg



LITHIUM LINE

SWITCHING BATTERY CHARGERS SERIE BC122

The BC122 switching is a highefficiency battery charger (without cooling fan) for lead, gel, lithium and AGM batteries. The batteries must have a rated voltage of 12V and a capacity suitable for the battery charger current (check the compatibility of the maximum charging current with the technical data sheet of the battery to be connected for use). The BC122 also works as a power supply unit.

MODEL	DUIZZ
CODE	B1.0543.002
TECHNICAL DATA	
RATED VOLTAGE	230Vac± 10%
FREQUENCY	50Hz÷60 Hz
MAXIMUM POWER	320W
PROTECTION FUSE	4A
OUTPUT TECHNICAL DATA	
MAXIMUM CURRENT	22A continuous
SHORT-CIRCUIT PROTECTION	YES
OVERLOAD PROTECTION	YES
OUTPUT OVERVOLTAGE PROTECTION	YES
OVERTEMPERATURE PROTECTION	YES
BATTERY OVERTEMPERATURE PROTECTION	Yes (with NTC sensor)
THERMAL PROTECTION	YES
BATTERY TYPE SELECTOR	Dip-switch
CHARGING LINE	IUoU - AGM / GEL / Pb / LiFePO4
NUMBER OF CHARGING LINES	8
NETWORK PRESENCE SIGNAL (S)	12V (MAX 150mA)
GENERAL TECHNICAL DATA	
EFFICIENCY	93 %
AMBIENT TEMPERATURE	- 20 ÷ 40° C
INTERNAL FAN	Absent
PROTECTION RATING	IP 20
MAINS CONNECTION	3 poles IEC EN60320 C14
BATTERY CONNECTION	"M6" screw
DIMENSIONS (mm)	146x183x65mm



a.it




LITHIUM LINE

AM500 CURRENT MEASUREMENT SHUNT

Shunt for electric current measurement. Enables precise calculation of:

- instantaneous power consumption,
- State of charge (SoC),
- State of health (SoH),
- Remaining runtime expressed in hours.

MODEL	AM500
CODE	A1.0543.004
DIMENSIONS (MM)	130x44x57mm







	DI TE PT	ST	P.	AN	IE	L										C D -1 W C B C f c	on isp 150 /it or uil on	ve DA hr np t-i	nt iys hii ole n let mi	io SI 15(nir te or ce bir	na DA NU Wi Wi	il b te ith all- th	of br sh Be	ig Cł ig nur	rie na hti nt	es. rgo ne an teo	e (ss id d v 3M	Sc ac cc ver	oC) abl sic C10), k ist e l on C"	ma wi	en 5r ith	ery t. n. su		olt	ag ed	sp ing	an Dao	nd ce he	r; PI	oss	en [:] sib	t				
• •	• •	•	• •	•	•	•	•	• •	•	•	•	•	•	•	٠	•	•	•	•	•	٠	٠	٠	•	•	٠	•	٠	•	•	•	•	•	•	•	•	•	•	•	•	٠	•	•	•	•	•	
• •	• •	•	• •	•	٠	٠	•	• •	•	•	٠	٠	٠	٠	٠	٠	٠	٠	٠	٠	٠	٠	٠	٠	٠	٠	٠	٠	٠	٠	٠	٠	٠	٠	٠	٠	٠	٠	٠	٠	٠	٠	٠	٠	٠	•	
• •	• •	•	•	•	٠	•	•	• •	•	•	٠	٠	٠	٠	٠	٠	٠	٠	٠	٠	٠	٠	٠	٠	٠	٠	٠	٠	٠	٠	٠	٠	٠	٠	٠	٠	٠	٠	٠	٠	٠	٠	٠	٠	٠	•	
• •	• •	•	• •	•	٠	•	•	• •	•	•	•	٠	٠	٠	٠	٠	٠	٠	٠	٠	٠	٠	٠	٠	٠	٠	٠	٠	٠	٠	٠	٠	٠	٠	٠	٠	٠	٠	٠	٠	٠	٠	٠	٠	٠	•	
• •	• •	٠	• •	•	٠	٠	•	• •	•	•	٠	٠	٠	٠	٠	٠	٠	٠	٠	٠	٠	٠	٠	٠	٠	٠	٠	٠	٠	٠	٠	٠	٠	٠	٠	٠	٠	٠	٠	٠	٠	٠	٠	٠	٠	•	
• •	• •	٠	• •	•	٠	٠	٠	• •	•	•	٠	٠	٠	٠	٠	٠	٠	٠	٠	٠	٠	٠	٠	٠	٠	٠	٠	٠	٠	٠	٠	٠	٠	٠	٠	٠	٠	٠	٠	٠	٠	٠	٠	٠	٠	•	
• •	• •	٠	• •	•	٠	•	•	• •	•	•	٠	٠	٠	٠	٠	٠	٠	٠	٠	٠	٠	٠	٠	٠	٠	٠	٠	٠	٠	٠	٠	٠	٠	٠	٠	٠	٠	٠	٠	٠	٠	٠	٠	٠	٠	•	
• •	• •	•	• •	•	٠	•	•	• •	•	•	٠	٠	٠	٠	٠	٠	٠	٠	٠	٠	٠	٠	٠	٠	٠	٠	٠	٠	٠	٠	٠	٠	٠	٠	٠	٠	٠	٠	٠	٠	٠	٠	٠	٠	٠	•	
• •	• •	•	• •	•	٠	•	•	• •	•	•	٠	٠	٠	٠	٠	٠	٠	٠	٠	٠	٠	٠	٠	٠	٠	٠	٠	٠	٠	٠	٠	٠	٠	٠	٠	٠	٠	٠	٠	٠	٠	٠	٠	٠	٠	•	
• •	• •	•	• •	•	٠	•	•	• •	•	•	٠	٠	٠	٠	٠	٠	٠	٠	٠	٠	٠	٠	٠	٠	٠	٠	٠	٠	٠	٠	٠	٠	٠	٠	٠	٠	٠	٠	٠	٠	٠	٠	٠	٠	٠	•	
• •	• •	•	• •	•	٠	•	•	• •	•	•	٠	٠	٠	٠	٠	٠	٠	٠	٠	٠	٠	٠	٠	٠	٠	٠	٠	٠	٠	٠	٠	٠	٠	٠	٠	٠	٠	٠	٠	٠	٠	٠	٠	٠	٠	•	
• •	• •	•	• •	•	٠	•	•	• •	•	•	٠	٠	٠	٠	٠	٠	٠	٠	٠	٠	٠	٠	٠	٠	٠	٠	٠	٠	٠	٠	٠	٠	٠	٠	٠	٠	٠	٠	٠	٠	٠	٠	٠	٠	٠	•	
• •	• •	•	• •	•	٠	•	•	• •	•	•	٠	٠	•	٠	٠	٠	٠	•	٠	٠	•	٠	٠	•	•	٠	٠	٠	٠	٠	٠	٠	٠	٠	•	٠	٠	٠	•	•	٠	٠	٠	•	•	•	
• •	• •	•	• •	•	٠	٠	•	• •	•	•	٠	٠	•	٠	٠	٠	٠	٠	٠	٠	٠	•	٠	•	•	٠	٠	٠	٠	٠	٠	•	٠	٠	•	٠	•	٠	•	•	٠	٠	٠	•	•	•	
• •	• •	•	• •	•	٠	•	•	• •	• •	•	•	٠	•	٠	٠	•	•	•	•	٠	٠	٠	٠	•	٠	٠	•	٠	٠	٠	٠	٠	٠	•	٠	٠	•	•	٠	•	٠	•	•	٠	•	•	




a.it



LITHIUM LINE

CAR BATTERY AUTOMATIC RECHARGING DEVICE CSB3-LT For photovoltaic modules and for battery chargers, through the service battery. This device is suitable for operation with lithium service batteries and is installed close to the batteries, thus avoiding connecting the car battery to the solar charge regulator. It charges the car battery with a current from 0.1A to max 4A, depending on the battery status and giving priority to the service battery. When the green LED is on, it means that the CSB3-LT is ready to recharge the car battery if necessary. Dimensions: 80 x 50 x 50mm







PRS350 SOLAR CHARGE REGULATOR

The solar charge regulator PRS350 is compatible with 12V photovoltaic modules. Designed and developed with cutting-edge electronics, they offer high electrical performance and very low heat dissipation.

MODEL	PRS350
CODE	204480
RATED VOLTAGE	12V
MAXIMUM VOLTAGE OF THE PHOTOVOLTAIC MODULE IN OPEN CIRCUIT (Voc)	28V
MAX POWER PHOTOVOLTAIC MODULES	350W
MAXIMUM OUTPUT CURRENT	20A
NUMBER OF PHOTOVOLTAIC MODULES CONNECTIONS	2
END-OF-CHARGE VOLTAGE	14,1V (A) - 14,3V (B) - 14,7V (C) - 14,5V (Li)
FLOAT VOLTAGE	13,5V (A) - 13,8V (B) - 13,6V (C) - 13,5V (Li)
BATTERY TYPE SELECTOR	Dip-Switch 4 position
NUMBER OF CHARGE LINES	8
BATTERY DESULPHATION	YES (except the lithium charge line)
REVERSE CURRENT BLOCKING PROTECTION	Electronic
REVERSE POLARITY PROTECTION	YES
TEST PANEL CONNECTION	PT 742
SELF-CONSUMPTION	OA (In the absence of sunlight, the regulator switches off completely)
AUTOMATIC SHUTDOWN	In the absence of sunlight
DIMENSIONS (mm)	115 x 90 H37





PRM350 MPPT SOLAR CHARGE REGULATOR FOR PHOTOVOLTAIC MODULE

The PRM350 solar charge regulator can charge lead (liquid, gel and AGM) and lithium 12V batteries automatically controlling and limiting the energy supplied by the connected photovoltaic modules. It features a MPPT (Maximum Power Point Tracker) system that allows picking in every situation of the maximum power supplied

٠	٠	٠	٠	٠	٠	٠	٠	٠	٠	٠	٠	٠	٠	٠	٠	٠
٠	•	•	•		•	•	•	•	٠	•	•	•	•	•	٠	•
•																
-																
٠	٠	•	•	٠	•	٠	٠	•	٠	•	٠	٠	•	٠	٠	•

by the photovoltaic module.

MODEL	PRM350
CODE	204285
BATTERY RATED VOLTAGE	12V
MAXIMUM VOLTAGE OF THE PHOTOVOLTAIC MODULE IN OPEN CIRCUIT (Voc)	50V
MAX POWER PHOTOVOLTAIC MODULES	300W (32÷40 cells) – 350W (41÷72 cells)
MAXIMUM OUTPUT CURRENT	25A
NUMBER OF PHOTOVOLTAIC MODULES CONNECTIONS	2
PERFORMANCE	>95%
BATTERY TYPE SELECTOR	3 position dip-switch
END-OF-CHARGE VOLTAGE	14,1V (A) - 14,4V (B) - 14,7V (C) - 14,6V (Li)
FLOAT VOLTAGE	13,5V (A) - 13,8V (B) - 13,8V (C) - 13,8V (Li)
NUMBER OF CHARGE LINES	4
BATTERY DESULPHATION	Electronic
REVERSE CURRENT BLOCKING PROTECTION	YES
REVERSE POLARITY PROTECTION	YES
TEST PANEL CONNECTION	PT 742
SELF-CONSUMPTION	OA (In the absence of sunlight, the regulator switches off completely)
AUTOMATIC SHUTDOWN	In the absence of sunlight
DIMENSIONS (mm)	150 x 110 H48







PRM400 MPPT SOLAR CHARGE REGULATOR FOR PHOTOVOLTAIC MODULES

The PRM400 solar charge regulator can charge lead (liquid, gel and AGM) and lithium 12V batteries automatically, controlling and limiting the energy supplied by the connected photovoltaic modules. It features an MPPT (Maximum Power Point Tracker) system that allows for the maximum power supplied by the photovoltaic module to be drawn in every situation.

٠	٠	٠	٠	٠	٠	٠	٠	٠	٠	٠	٠	٠	٠	٠	٠	٠	
٠	٠	٠	٠	٠	٠	٠	٠	٠	٠	٠	٠	٠	٠	٠	٠	٠	
٠	٠	٠	٠	٠	٠	٠	٠	٠	٠	٠	٠	٠	٠	٠	٠	٠	
٠	٠	٠	٠	٠	٠	٠	٠	٠	٠	٠	٠	٠	٠	٠	٠	٠	
•	•	•	•	•	•	•	•	•	•	•	•	•	•	•	•	•	

MODEL	PRM400
CODE	204286
BATTERY RATED VOLTAGE	12V
MAXIMUM VOLTAGE OF THE PHOTO- VOLTAIC MODULE IN OPEN CIRCUIT (Voc)	50V
MAX POWER PHOTOVOLTAIC MO- DULES	350W (32÷40 cells) – 400W (41÷72 cells)
MAXIMUM OUTPUT CURRENT	28A
NUMBER OF PHOTOVOLTAIC MODU- LES CONNECTIONS	2
PERFORMANCE	>95%
BATTERY SELECTOR	4 position dip-switch
NUMBER OF CHARGE LINES	8
BATTERY DESULPHATION	Electronic
REVERSE CURRENT BLOCKING PROTECTION	YES
REVERSE POLARITY PROTECTION	YES
TEST PANEL CONNECTION	PT 742
SELF-CONSUMPTION	OA (In the absence of sunlight, the regula- tor switches off completely)
AUTOMATIC SHUTDOWN	In the absence of sunlight
DIMENSIONS (mm)	150 x 110 H48

a.it



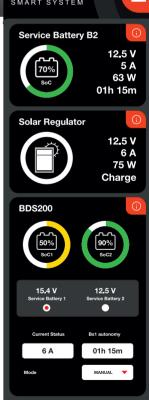
LITHIUM LINE

AUTOMATIC SWITCH FOR SERVICE BATTERIES BDS200

The DUO-SYSTEM BATTERY is an electronic device with integrated microprocessor able to intelligently manage two lead, gel, AGM and lithium 12 V service batteries, both during charging (with alternator, battery charger and photovoltaic modules) and during discharging.

APP - ONDA SMART SYSTEM

The "ONDA SMART SYSTEM" App for mobile devices has been specially developed to manage and extend the functions of BDS200. The connection between the BDS200 and the mobile devices is via Bluetooth and it has an operating range limited to the area surrounding the vehicle.







- DC-DC POWER CONVERTER NE325
 Provided by MORDELETIRONICA*
- SWITCHING BATTERY CHARGERS SERIE BC122
- AM500 CURRENT MEASUREMENT SHUNT
- PT750 / NE363 PANEL TEST
- CAR BATTERY AUTOMATIC RECHARGING DEVICE CSB3-LT
- PRS350 SOLAR CHARGE REGULATORS
- PRM350 MPPT SOLAR CHARGE REGULATOR
- PRM400 MPPT SOLAR CHARGE REGULATOR
- AUTOMATIC SWITCH FOR SERVICE BATTERIES BDS200

Member of Control AL-KO VEHICLE TECHNOLOGY ELECTRONICS

www.cbe.it www.nordelettronica.it